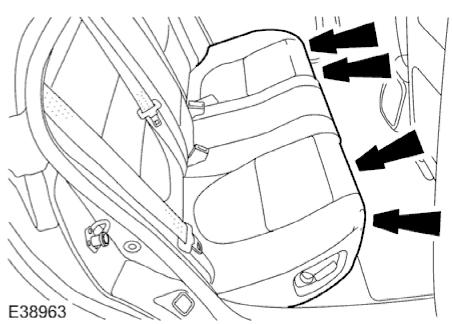
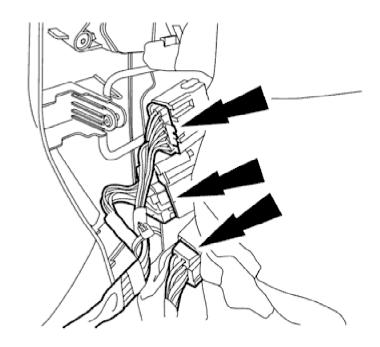
Rear Seat Cushion 76.70.37

Removal



- 1. Detach the rear seat cushion.
 - Release the rear seat cushion retaining clips.



1

E38964

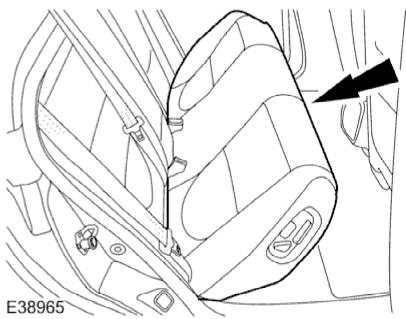
2. **NOTE:**

Right-hand shown, left-hand similar.

Disconnect the rear seat cushion electrical connectors.

2012-10-12

2004 XJ RANGE - Seating - 501-10



3. Remove the rear seat cushion.

Installation

1. **NOTE:**

Make sure the rear seat cushion is correctly located under the rear retaining brackets.

To install, reverse the removal procedure.

2 2012-10-12