
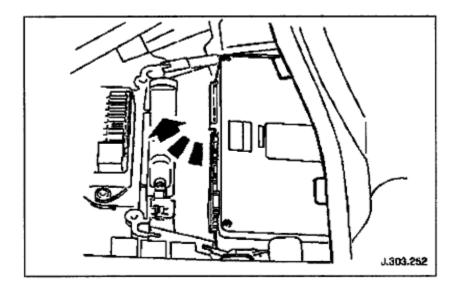
JAGUAR XK8 ECU REMOVAL INSTRUCTIONS

Removal


1. Disconnect battery ground cable



- Remove ECM housing cover.
 Disconnect electrical connectors.



Lift ECM from housing. LOCATION RIGHT REAR ENGINE COMPARTMENT



AUTO & TRUCK ELECTRONICS <u>WWW.AUTOECU.COM</u> 1-800-257-3395